







IMAGE CONSULTING & STYLING

What is Image Consulting?

Ever dreamed of a career that is simultaneously exciting and satisfying? A career in which you'll never stagnate due to its ever-changing notions and ever-growing variety of niche markets. A career through which you can use your knowledge to improve your own quality of life as well as that of others. Whether performed on a full or part time basis, from your home or a commercial office premises, image consulting offers you the unique opportunity to enjoy exactly all of these and so much more.

A Career at any age

Image consultancy is one of the few professions offering more and more individuals the chance of earning a professional income both at a young age, as well as past the standard age of retirement. In fact, the majority of your clients might even fall in more or less the same age group as you, simply because people seem to relax and relate better with their peers the older they become.



Not just an image consultant

Image consulting is a career that allows you to start off small and gradually grow as you build your skills base at a pace that's right for you. Its versatile nature allows for it to easily link with many other careers and businesses, including beauty therapy, hairstyling, make-up artistry, fashion styling and retails, career counselling, life coaching, journalism and businesss mentoring amongst others. Many consultants build their business on a part-time, home-based model. And for many of these consultants the need to expand beyond this model never arises - even when they moved toward a more corporate image. Remember, this is your chance to make a change - not only in your own life, but also in those of so many others around you. Make it count.





Why_{choose us?}

Since we make it our mission to constantly monitor and stay on top of the latest trends in the industry, students can expect course content and material that are up-to-date and equally interesting. Furthermore, an extensive range of top-quality, state-of-the-art product samples complements the course for you to enjoy both at home and during your consultations. COST R 25 650 30% deposit required: R 7 695 Deposit required to commence course.

SYLLABUS OUTLINE

∻	Syllabus I:	Style Certification
⇒	Syllabus 2:	Colour Certification
⋮	Syllabus 3:	Build your Business
⋮	Syllabus 4:	Makeup, Skin & Hair
;>	Syllabus 5:	Shopping
÷	Syllabus 6:	Presenting
\geq	Syllabus 7:	Personal Development
:	Syllabus 8:	Fashion Styling



Payment Options	Deposit (ZAR)	Payments (ZAR)	Total (ZAR)	Kit & Qualifications
Once-off (less 10%)	N/A	N/A	R23 085	Receive FULL KIT & all LINKS. Qualify upon completion of course
30% Deposit + 3 months	R7 695	R5 985 × 3	R25 650	First links & first kit with deposit. Qualify upon completion of course & payments.
30% Deposit + 5 months	R7 695	R3 591 x 5	R25 650	First links & first kit with deposit. Qualify upon completion of course & payments.
10% Deposit + 12 months	R2 565	RI 924 x 12	R25 650	First links with deposit, first kit after 3 months. Qualify upon completion of course & payments.
10% Deposit + 24 months	R2 565	R962 x 24	R25 650	First links with deposit, first kit after 6 months. Qualify upon completion of course & payments.
10% Deposit + 30 months	R2 565	R770 x 30	R25 650	First links with deposit, first kit after 9 months. Qualify upon completion of course & payments.

Start training anytime & finish within 6 months

Our online course is for trainees that cannot attend our physical course on location but would still like to train with the most modern company offering one of the most intensive courses. Once you have enrolled for our online course, you will be able to follow all presentations with video recording teachings, resembling a class-teaching experience. SA Image will also offer a regular Q&A webinar where everyone can login and join the forum from around the world.

All materials will be couriered to you. Our newly-developed App will also be accessible throughout the globe, providing you with A-Z during a client consultation. The online course hosts the benefits of acquiring image consulting skills without the cost and time of traveling to the actual SA Image training studio.

WhO qualifies?

You don't have to be a style guru nor fashionista to qualify for our course. Neither will we label you according to your age or gender. We do, however, advise that individuals enrolling in this course consider whether they truly enjoy working with people and have the willingness to learn. Ample positive energy rounded off with a touch of entrepreneurial skills will, of course, count in your favour.

COURSE REQUIREMENTS

- > All students require a computer with a fast internet connection.
- > All students require a cellphone that can take high quality photos and videos.

Style Certification

Style and image - the basic building blocks of your brand-new and exciting career! And to help you on your road to success is our revolutionary style App, specially developed by - and for - SAIA! This handy tool places everything you'll ever need to style and guide your clients at your very fingertips. The App, which is available exclusively to SAIA-registered consultants may be used to give your clients advice on figure shape, segments, face shape and the correct colours to wear. The App also includes a guide that will help them find their fashion style.

Chapter I

Chapter 2

Find your flaws

Chapter 3

Body basics

: Face shape

:

: The influence of personal identity

Chapter 8

Wardrobe consultations

Chapter 9

Shopping consultations

Chapter 10

- Makeovers
 - > Nature of change
 - How to look younger
 - How to look professional

Chapter 11

Chapter 4

- Design facets and features
- l ines
- Texture and surface
- Prints and patterns
- Design principals

Chapter 5

- Garment guide
- Closet essentials

Chapter 6

> Find your fashion

UUUS

Chapter 7

Male measurement and assessment

Male face shape ÷.

Styling men

- Male physique
- 2 How to wear a
- suit correctly
- Male personality test

Chapter 12

- > Office panache
 - Dress code for the accomplished professional
 - Dress for success
- Voice tone 5
- Etiquette and body language >
- Facilitating workshops within the ÷.
- Style within the office
- > How colour affects co-workers

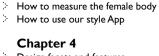
- : Consultations personal and group
- Body language: ÷. - Eye contact - Handshakes
 - Introductions

corporate market

- and clients
- > Grooming

 - Personal space





Analysing the female form

Horizontal body shapes

Vertical body segments

Colour_{Certification}

When it comes to colour, simply spot on is the way to go. Our Colour Analysis syllabus covers all the areas of colour analysis, including the theory of colour and directional colour analysis, performing an accurate, informative and enjoyable colour consultation, as well as teaching your clients how to apply their best colours when shopping for clothing or selecting make-up and hair colour.

Chapter I

- The importance of colour
 Why we include colour analysis
- In our consultations
- ⋮ Tone
- Definition
- Essential colour analysis
- Eye patterns

Chapter 2

> The four colour groups

- Cool and clear
 Cool and muted
- Cool and muted
 Warm and clear
- ∴ vvarm and clea

➢ Warm and muted

Chapter 3

 Directional colour analysis
 COOL, WARM, DARK, LIGHT, BRIGHT, SOFT

- > Prints, patterns and metals
- Flow group comparisons
 Clarity on colour groups
 Contrast, fabric choices,
- prints and patterns ; Jewellery and definition
- Colour coding a client

Chapter 4

Colour personality

Chapter 5

- Fexture and materials
- \therefore Wise ways to wear black
- \therefore Definition colour schemes
- Clothing schemes

Chapter 6

Colours and their meanings

Chapter 7

> Altering your colour group

Chapter 8, 9, 10

 Colours to wear
 Colour consultations and presentations



Build your Business

All the knowledge you gain during this course will be worth nothing if you don't share it with the world. Getting out there and promoting your skills and services, will play a pivotal role in the overall success of your career as an image consultant. This one-day syllabus will give you confidence and help you discover the personal insights and methods needed to ensure a profitable, sustainable and long-term business.

Chapter I

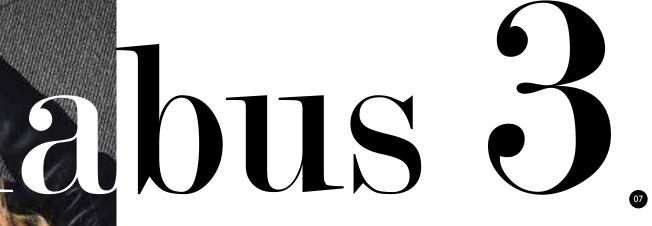
- Belief in yourself as an entrepreneur and image consultant
- Personal skills
 - My unique traits to build this business
 - My vision and attitude
 - How i can improve my weak spots as a business owner
 - Professionalism
 - My image and reputation
 - Daily business practice

Chapter 2

- : Business practicalities
 - Goal setting
 - Choosing my niche
 - Choosing a business name
 - Setting up your studio
 - Business cards
 - Profile development

Chapter 3

- Social media & website marketing
 - Developing my online brand
 - Developing and maintaining my website
 - Social media platforms and how to use them



Make-up, Skin V Hair

Make-up and Hair - two elements that can easily make or break any makeover. In this hands-on syllabus, students will receive practical training in make-up artistry as well as basic styling and cutting of hair techniques which will add that invaluable extra touch to their careers as image and style consultants.

Chapter I:	Skincare
Chapter 2:	Make-up
Chapter 3:	Bridal guide
Chapter 4:	Hair
Chapter 5:	Nails
Chapter 6:	Dental
Chapter 7:	Fitness, health & nutrition
Chapter 8:	Enhancing your natural bea





Shopping & Presentation

What would a course in Image and Style Consulting be without some practical training? In this syllabus, we follow a more hands-on approach. Students are given the chance to showcase their newly-learned skills as they shop for – and style – a volunteer of their choice. This syllabus also helps them up their public speaking skills – the first step towards presenting a successful workshop.

Shopping

Learn to shop for a paying client (volunteer!) The consultant receives a task to style a volunteer of her choice in 3 different outfits. No actual money is spent.

Presenting

Practice your public speaking skills by presenting your first 15-minute workshop to a group of 7-10 people. This syllabus will break the ice and make it less daunting to speak in front of your first paying audience. Your presentation is to be recorded and sent through as part of your assignments.

Personal Development

The concept of identity is often bandied about, but few people really understand the term and its implications. Have you ever considered how your behaviour and the way you see yourself influences your future? Does individual identity influence your daily life? This module will look at identity; why being aware of it is important; how it develops; and how we are able to change our identity.

Chapter I

: Awareness

> Why identity is important

Chapter 2

> How beliefs & ideologies determine our future

Chapter 3

: How identity develops self-reflection





Fashion_{Styling}

Fashion and style are very often mistaken as being the same thing. However, dressing your clients according to their body shape, skin colour tone, age and other elements will not necessarily correspond with what's hot and what's not on the catwalk. This syllabus offers an in-depth study of what differentiates a stylist with a qualification in image consulting from those who don't; as well as how image consulting will equip you with all the skills necessary to style for whichever genre you choose - be it studio, television, magazines or bridal.

Chapter I

- ⇒ Styling for TV
- Styling for magazines
- Styling for brides and their entourage
- > Working as a stylist
- > Working with photographers

Chapter 2

- Shopping for photo shoots
- > Personal shopping
- Practical shopping exam >

Reasons A LADEMY BACADEMY BACA



Our style and colour App is based on a modern approach towards image consulting. Now it is possible to not only teach your client verbally about styles and colours, but they can access their styles instantly from their phone for future reference. Clients not only feel like they get value for their money by receiving state-of-the-art take home materials, they love referring to the accurate App after the consultant has left.



SA Image is the only course that is certified by the IPIA (International Professional Image Association).



The course is complemented by a large amount of high quality and comprehensive take home materials.



The course content is constantly being updated to ensure the highest level of benefit to the students. After the course, our consultants are equipped with everything they need to start their own business.



After training with us, you can be an independent consultant. Unlike some Image Consulting Courses, you may, but do not need to use our name for your business.



We maintain a high standard of image consulting by only qualifying our consultants after they have completed their post-course assignments.



We also provide trainees with various training methods and payment options when they can't afford everything at once.




We are the only company in SA to offer such an in-depth 6 month course and Online course. We also offer our consultants lifelong mentorship.



We not only teach you how to style clients, but also teach you the essentials of marketing and managing your own business.



It is truly an excellent foundation course to start a business with. It won't be necessary to retrain with any other image consulting company after you have trained with us.



Contact us SA IMAGE ACADEMY | t: 062 843 8382 | e: academy@saimage.co.za

Pricing

🤄 R 25 650

PAYMENT OPTIONS

- Option I Full payment upfront: 10% discount (ONLY PAY R 23 085)
- > Option 2

30% deposit (R 7 695) upon enrolment: remainder paid per semester = R 8 997,50 x 2

> Option 2

30% deposit (R 7 695) upon enrolment: remainder paid per semester = R 3 591 \times 5

PRICING INCLUDES:

- : Training Fees
- > Training Hand Books
- Business in a Box (Style Syllabus)
- Business in a Box (Colour Syllabus)
- > Personalised Corporate Identity Material
- > A discounted rate for membership to the IPIA
- \therefore Annual invitation to IPIA conferences
- Certification with stamp approval from both SA Image Academy as well as IPIA, on submission of post-course assignments
- Business Startup Gifts

*All material will be couriered to you. If you are an international student, please allow an extra fee for the courier of the kit. (May be up to R3 500 for countries outside of South Africa).

DEPOSIT ON ENROLMENT

30% Deposit required to commence course (R7 695).
 **Include enrolment form + clear head & shoulders photo of yourself. (For office use only)

ALL FEES ARE TRANSFERABLE BUT NOT REFUNDABLE

- After qualification you will have the opportunity to become a part of the SA Image Academy Sisterhood at R250 p/m
- All assignments need to be emailed to <u>exams@saimage.co.za</u>